

ACR39T-A5 (USB Type C) Smart Card Reader



Technical Specifications V1.02



Table of Contents

1.0.	Introduction	
	Smart Card ReaderEase of Integration	
2.0.	Features	
3.0.	Supported Card Types	5
3.1. 3.2.	MCU Cards Memory-based Smart Cards	5
4.0.	Typical Applications	6
5.0.	Technical Specifications	7
6.0.	Opening the SIM card cover	9



1.0. Introduction

The ACR39T-A5 hails new and modern technology in the world of smart card readers. It is a SIM-sized smart card reader that packs a lot of features. Being a compact and powerful smart card reader, the ACR39T-A5 brings together sophisticated technology with modern design to meet rigorous requirements in various smart card-based applications.



1.1. Smart Card Reader

The ACR39T-A5 supports ISO 7816 Class A, B, and C smart cards (5 V, 3 V, and 1.8 V) and works well with most memory cards and microprocessor cards with the T=0 and T=1 protocol. It also features a USB Full Speed interface (with USB Type C connector) and a smart card read/write speed of up to 600 Kbps. This makes it ideal for a broad range of solutions, such as Physical and Logical Access Control, Digital Signature, and Online Banking.

1.2. Ease of Integration

The ACR39T-A5 has PC/SC and CCID compliance, making it easy to install and use as it is specifically designed to be integrated into any computer-based environment. Its drivers are compatible with operating systems such as Windows®, Linux®, Mac OS®, and Solaris. In addition, the ACR39T-A5 may now be used with mobile devices running the Android™ platform versions 3.1 and later.

With its numerous features, the ACR39T-A5 is clearly the perfect smart card reader for your smart card solution.



2.0. Features

- USB 2.0 Full Speed Interface
- USB Type C Connector
- Plug and Play CCID support brings utmost mobility
- Includes protective USB cap
- Smart Card Reader:
 - Contact Interface:
 - Supports ISO 7816 Class A, B, and C (5 V, 3 V, 1.8 V) SIM-sized cards
 - Supports microprocessor cards with T=0 and T=1 protocol
 - Supports memory cards
 - Supports PPS (Protocol and Parameters Selection)
 - Features Short Circuit Protection
- Application Programming Interface:
 - o Supports PC/SC
 - Supports CT-API (through wrapper on top of PC/SC)
- Supports Android[™] 3.1 and later¹
- Compliant with the following standards:
 - o EN 62368/IEC 62368
 - o CE
 - o FCC
 - RoHS
 - o REACH
 - o UKCA
 - o VCCI
 - o WEEE
 - o ISO 7816
 - o PC/SC
 - o CCID
 - Microsoft® WHQL

¹Uses an ACS-defined Android Library



3.0. Supported Card Types

3.1. MCU Cards

ACR39T-A5 operates with MCU cards following either the T=0 or T=1 protocol.

3.2. Memory-based Smart Cards

ACR39T-A5 works with several memory-based smart cards such as:

- Cards with intelligent 1 KB EEPROM with write-protect function, including:
 - o Infineon®: SLE4418, SLE4428, SLE5518 and SLE5528
- Cards with intelligent 256-byte EEPROM with write-protect function, including:
 - o Infineon®: SLE4432, SLE4442, SLE5532 and SLE5542

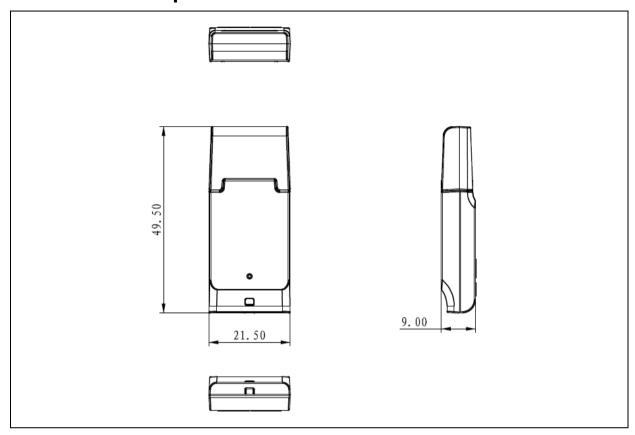


4.0. Typical Applications

- e-Government
- e-Banking and e-Payment
- e-Healthcare
- Public Key Infrastructure
- Network Security
- Access Control
- Loyalty Program



5.0. Technical Specifications



Phy	/sica	I Ch	arac	teris	tics

USB Host Interface

Speed.......USB 2.0 Full Speed (12 Mbps)

Supply Voltage...... 5 V

Contact Smart Card Interface

Number of Slot 1 SIM-sized Card Slot

Standard ISO 7816 Parts 1-4, Class A, B, C (5 V, 3 V, 1.8 V)

Protocol......T=0; T=1; Memory Card Support

Supply Current Max. 50 mA

Smart Card Read/Write Speed...... 9.6 Kbps – 600 Kbps Short Circuit Protection (+5) V/GND on all pins

Clock Frequency 4.80 MHz

Built-in Peripheral

Application Programming Interface

PC-linked Mode......PC/SC

Operating Conditions

Temperature...... 0 °C - 60 °C

Humidity Max. 90% (non-condensing)

MTBF 500,000 hrs

Certifications/Compliance

EN 62368/IEC 62368, CE, FCC, RoHS, REACH, UKCA, VCCI, WEEE, ISO 7816, USB 2.0 Full Speed, PC/SC, CCID, Microsoft® WHQL



Device Driver Operating System Support
Windows® 7, Windows® 8, Windows® 8.1, Windows® 10

Windows® Server 2003, Windows® Server 2008, Windows® Server 2008 R2, Windows® Server 2012, Windows® Server 2012 R2, Windows® Server 2016

Linux®, Mac OS®, Solaris, Android™ 3.1 and later






































6.0. Opening the SIM card cover

1. Open the SIM card cover from the back part of the reader.




2. Pull out the back cover from the top end.





3. Remove the cover completely to insert/remove the SIM card into/from the reader.



Android is a trademark of Google LLC. The Android robot is reproduced or modified from work created and shared by Google and used according to terms described in the Creative Commons 3.0 Attribution License.

Infineon is a registered trademark of Infineon Technologies AG.

Linux® is the registered trademark of Linus Torvalds in the U.S. and other countries.

Mac OS is a trademark of Apple Inc., registered in the U.S. and other countries.

Microsoft, Windows, and Windows Vista are registered trademarks of Microsoft Corporation in the United States and/or other countries.